

OPPORTUNITY DAY : 10th September 2020





# Highlight in 1<sup>st</sup> half of 2020 Current Operating Projects Financial Highlight Development Projects Question and Answer

SUPER ENERGY CORPORATION PUBLIC COMPANY LIMITED

AGENDA



# HIGHLIGHT IN 1<sup>st</sup> half of the year 2020

3



# Highlight in 1<sup>st</sup> half of the year 2020

Invest in 1 Vietnam solar project with 50MWp(COD)
 Invest in 3 Vietnam solar projects with 550MWp
 Acquire additional 49% shares of 59.8MWp Thai solar project
 Acquire additional 25.5% shares of 6MWp Thai solar project
 COD 9 MWp waste-to-energy project located in Pichit
 Capital increasing of 5 subsidiaries(SSE,SEE6,SW,SWPPS and GPE)
 Restructuring of group shareholding structure(SEE,SWEHK1,SE\_EAST1 and PRO-I)
 Set up new companies in Hongkong and Singapore



# CURRENT OPERATING PROJECTS

5



# **Solar Operating Projects**

TOTAL SOLAR ENERGY						TOTAL	
As at June	100	563.6	6	286.72	106	850.32	720.96
2020(1)	projects	MWp	projects	MWp	projects	MWp	MWp
SUPEREIF(2)	19 projects	118 MWp	-	-	19	118 MWp	23.6 MWp
TOTAL(1+2)	119	681.6	6	286.72	125	968.3	744.56
	projects	MWp	projects	MWp	projects	MWp	MWp







# Waste-to-energy Operating Projects

Projects	Location	Installed MW / PPA MW	Adder(THB)	Technology	COD Date
GPE (Industrial Waste)	Sa Keao province	9.9 / 9.0	3.50 for 7 year	Circulating Fluidized-Bed	14 June 2018
SEE6 (Municipal Waste_RDF100%)	Phichit province	9.9 / 9.0	3.50 for 7 year	Step Gate/ Stoker	30 April 2020





Performance of 1st half of the year 2020

# Water Operating Projects

Provincial Waterworks Authority	Minimum (m³/Day)	Start	Contract (Yr)	Rate (THB/M <sup>3</sup> )
Chai Mongkhon	13,000	Year 2018	30	5.50-16.00
Amata Nakorn Industrial	5 M m <sup>3</sup> /Yr	Year 2018	25	7.20
Chalong Sub-district #1	3,000	Nov, 2019	5	11.35
Chalong Sub-district #2	2,400	Nov, 2019	5	12.00
Kathu Sub-district (West)	2,400	Oct, 2019	5	13.00
Kathu Sub-district (East)	2,400	Dec, 2019	5	11.50
Chonburee_SumNakBok	3,600	Oct, 2020	10	10.80
Chonburee_NongBonDang	3,600	Aug, 2020	10	9.80
Patong	6,100	Year 2021	5	12.48
Bann Bang Jo	3,700	Year 2021	5	13.24

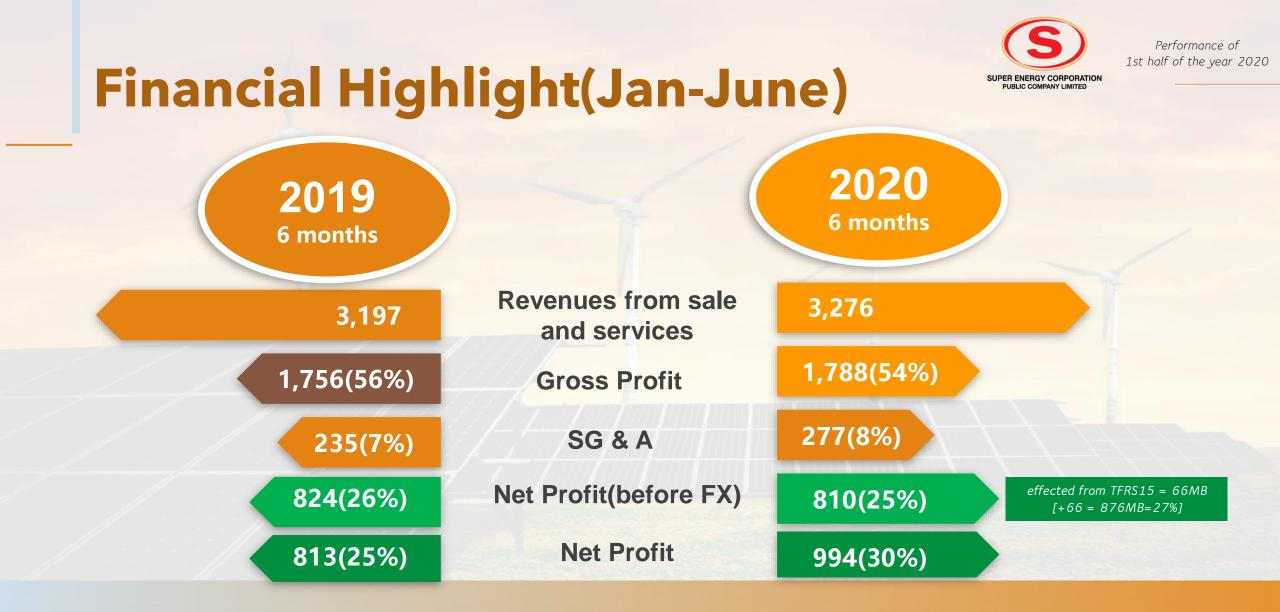


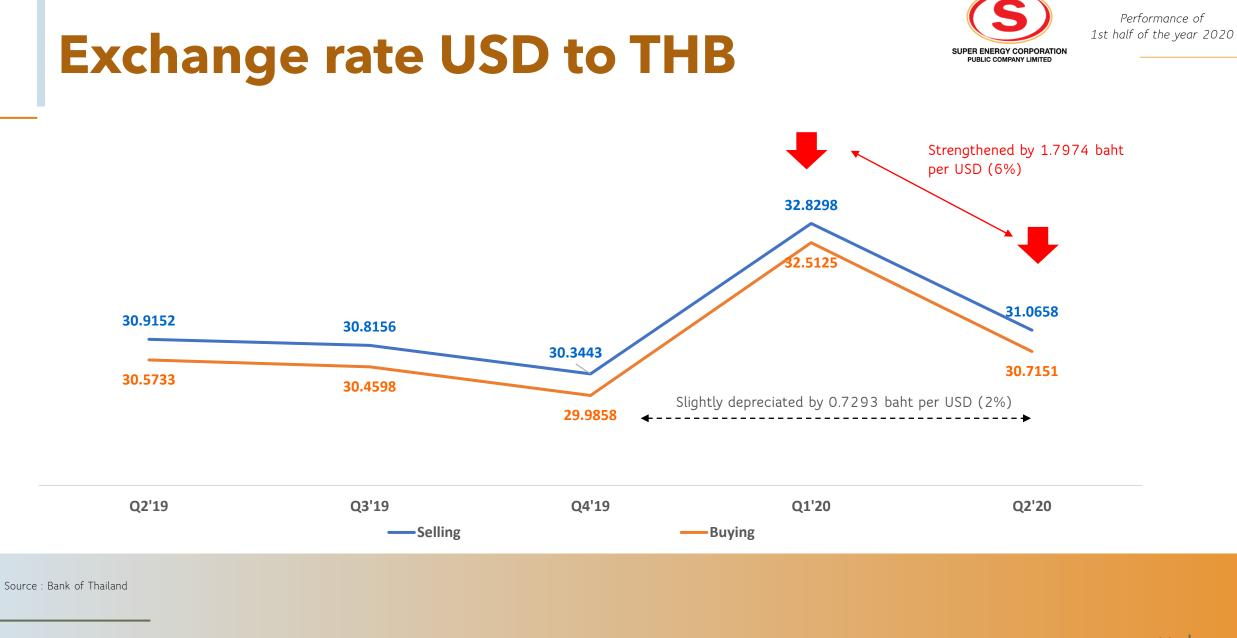




# FINANCIAL HIGHTLIGHT

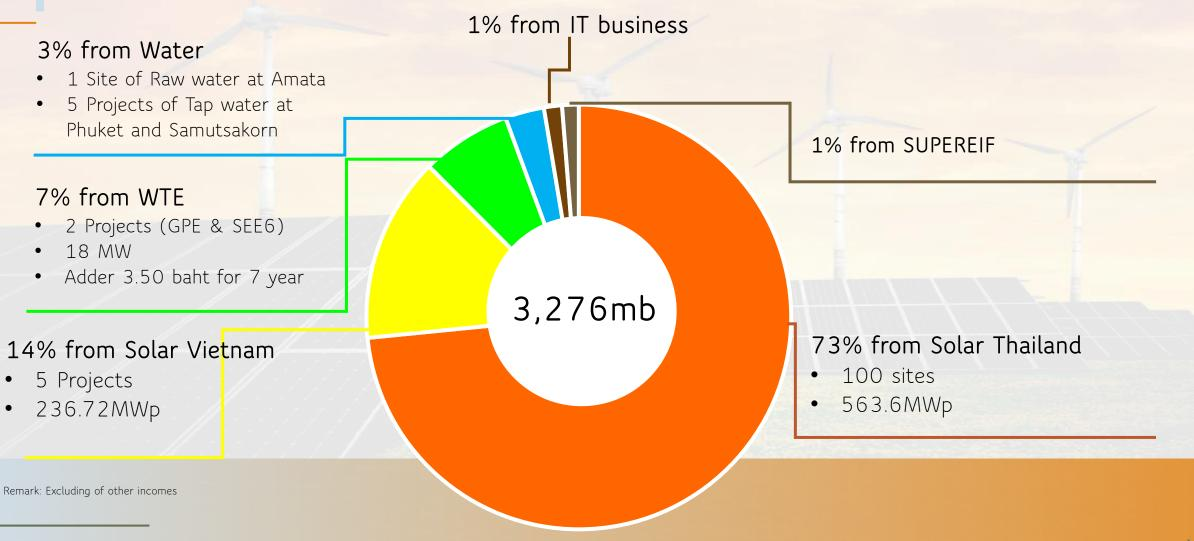
9





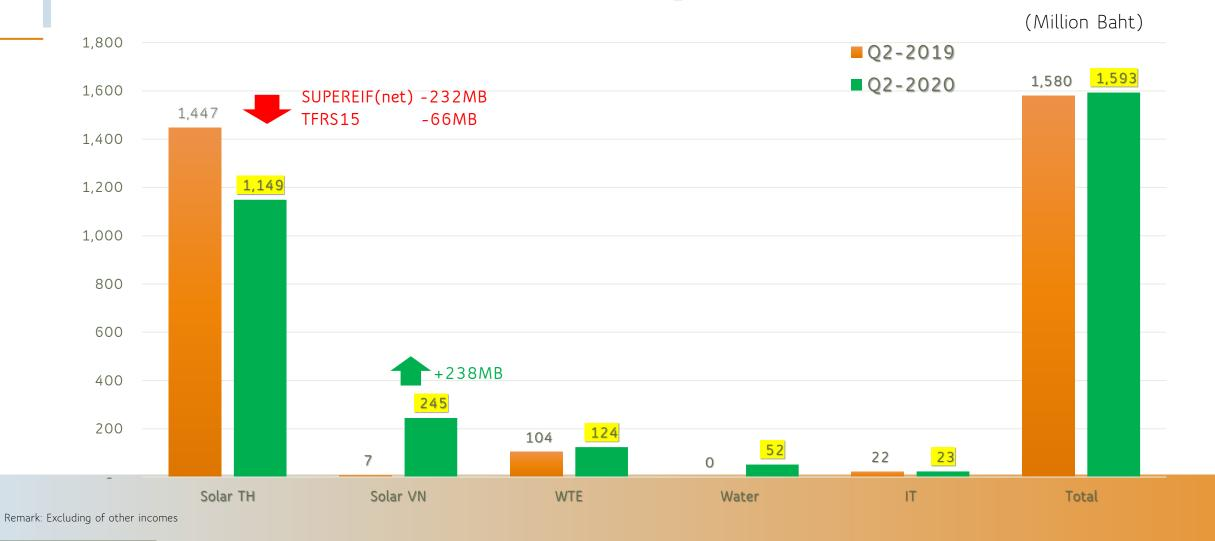
# Revenue break down(Jan-June)



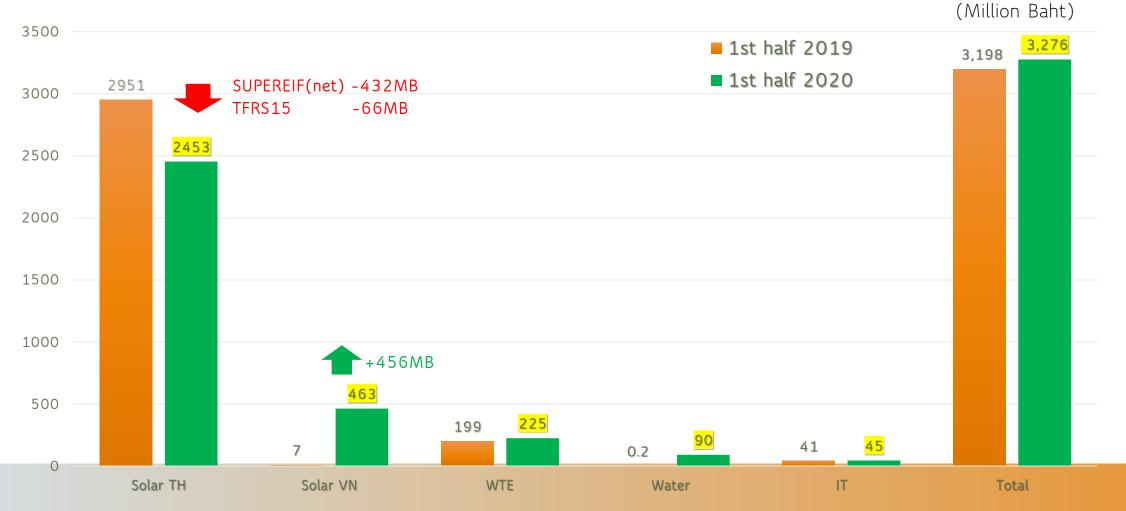


# **Revenue break down(Apr-June)**





# Revenue break down(Jan-June)

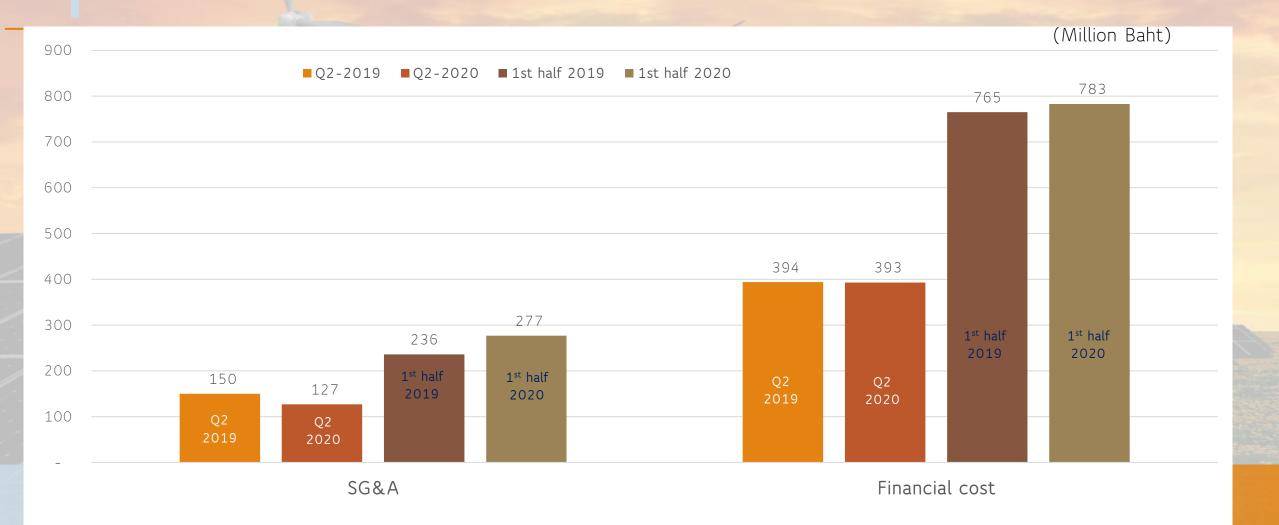


Remark: Excluding of other incomes

Performance of 1st half of the year 2020

SUPER ENERGY CORPORATION PUBLIC COMPANY LIMITED

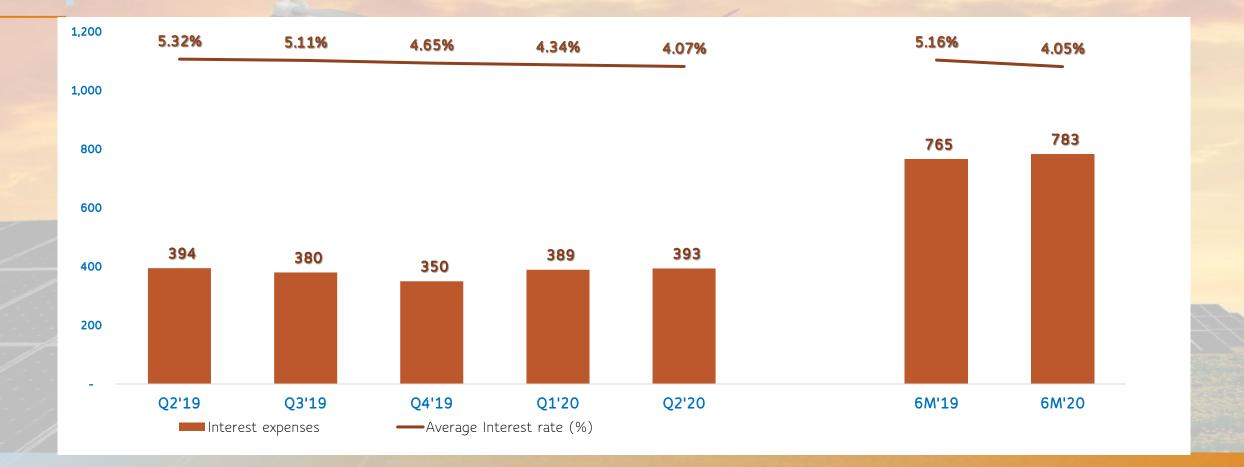
# **Expense and Financial cost**



SUPER ENERGY CORPORATION PUBLIC COMPANY LIMITED

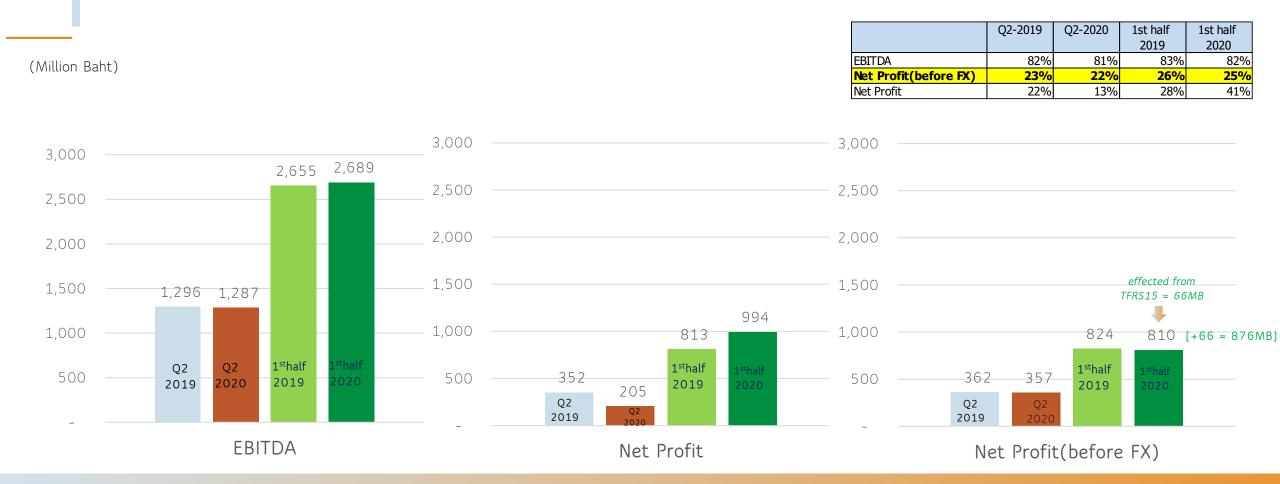
Performance of 1st half of the year 2020

# **interest Expenses**



# **EBITDA & NET PROFIT**



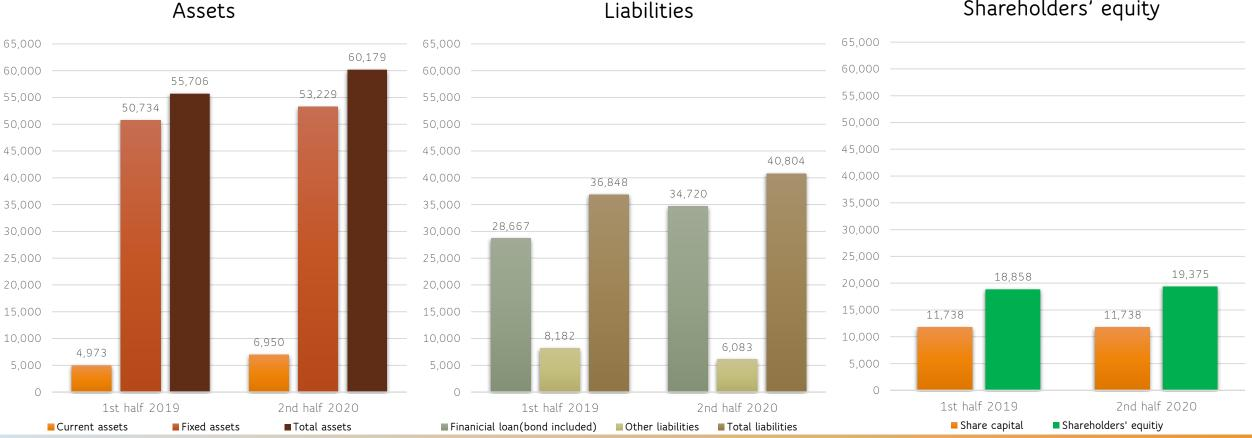


# **Balance Sheet**



Performance of 1st half of the year 2020

(Million Baht)



## Shareholders' equity

SUPER ENERGY CORPORATION PUBLIC COMPANY LIMITED

# **Key Financial Ratio(Jan-June)**



Performance of 1st half of the year 2020

Financia	al Policy R	atio	Profita	bility Rat	io	
	2019	2020		2019	2020	/
Debt to equity ratio (time)	1.9	2.1	Gross profit margin (%)	56%	54%	
Interest coverage ratio (times)	1.4	1.4	EBITDA margin (%)	83%	82%	
Interest-bearing debt to equity ratio (times)	1.6	1.9	Operating profit margin (%)	49%	47%	
Financial institutions to equity ratio (times)	1.5	1.8	Net profit margin (%) **FX excluded**	26%	25%	



PUBLIC COMPANY LIMITED

Performance of 1st half of the year 2020

# **DEVELOPMENT PROJECTS**

20

Performance of st half of the year 2020

 $\bigstar$ 

# **Projects under development**

Solar Power Plants -THAILAND		-	Solar Power Plants -\	/IETNAM
Sanam Chai Khet	1.5 MWp		Project 1	200 MWp
			Project 2	200 MWp
Waste-to-Energy Power Plants - THAILAND			Project 3	150 MWp
Nhongkhainayu	6 MWp		Offshore Wind Power Plant	ts – VIETNAM
SE Petchburi	8 MWp		Bac Lieu	141 MWp
SEE Nonthaburi	16 MWp		Soc Trang	30 MWp
GPE Nakhon Si Thammarat	16 MWp		Onshore Wind Power Plant	s – VIETNAM
			Phu Yen	200 MWp
			Gai Lai	50 MWp

# Projects under development Solar Projects in Vietnam



UNIT : USD

Solar Project		Project 1	Project 2	Project 3	Total
Capacity(MWp)		200	200	150	550 MWp
Off Taker			Electricity of Vietnam(EVN)		
РРА		V	V	V	
Power Purchase Tariff	1	7.09 UScents/kWh	7.09 UScents/kWh	7.09 UScents/kWh	
Duration of PPA		20 years from COD	20 years from COD	20 years from COD	
Target COD date		within 31 December 2020	within 31 December 2020	within 31 December 2020	
Investment**estimate**	USD	152,000,000	146,000,000	131,000,000	429,000,000
Equity portion(25%)	USD	38,000,000	36,500,000	32,750,000	107,250,000
Debt portion(75%)	USD	114,000,000	109,500,000	98,250,000	321,750,000
Revenue per year	USD	20,806,484	20,806,484	15,604,863	57,217,831

# **Projects under development** WTE projects in Thailand



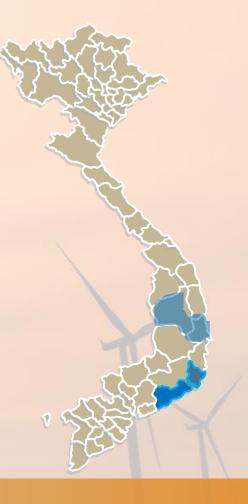
	Nongkhai(Quick Win)	Nonthaburi(Quick Win)	Phetchaburi	Nakhonsithammarat
PPA	6 MW FiT-PEA-001/2562	16 MW In process	8 MW VSPP-PEA-001/2560	16 MW In process
Installed	8.0 MW	20.0 MW	9.9 MW	20.0 MW
Electricity Rate	Fit 5.08 /Unit for 20 years	Fit 3.66 /Unit for 20 years	Adder 3.50 THB/Unit for 7 years	Fit 3.66 THB/Unit for 20 years
Location	Tumbol Phonsawang, Amphoe Mueangnongkhai, Nongkhai	Tumbol Khlongkhwang, Amphoe Sainoi, Nonthaburi	Tumbol Thasen, Amphoe Banlat, Phetchaburi	Nakhonsithammarat
Land	95-0-56 Rai	57-0-0 Rai	22-1-25 Rai	In process
Project type	Waste Power Plant	Waste Power Plant	Waste Power Plant	Waste Power Plant
Fuel	MSW	MSW	MSW and RDF	MSW
	11,400 - 12,000 Ton/Month	30,000 – 36,000 Ton/Month	9,300 - 10,500 Ton/Month	10,500 Ton/Month
Technology	Stoker incineration by Hitachi Zosen	Pyrolysis and Gasification by Nippon Steel	Stoker incineration	Stoker incineration
Tentative COD	Q4-2021	Q4-2022	TBD	TBD
Expected Revenue/YR	270MB	700MB	440MB	500MB

# Projects under development Wind projects in Thailand



Performance of 1st half of the year 2020

Wind Project Name	Soc Trang	Bac Lieu	HBRE-Gia Lai	HBRE-Phu Yen
Project Company	Super Wind CongLy SocTrang JSC			HBRE Phu Yen JSC
Capacity	30 MWp	141 MWp	50 MWp	200 MWp
Location	Soc Trang Province	Bac Lieu Province	Gia Lai Province	Phu Yen Province
Off Taker	EVN	EVN	EVN	EVN
PPA	November 30, 2018	January 18, 2019	December 27, 2019	In Process
Power Purchase Tariff	9.8 UScents/kWh	9.8 UScents/kWh*	8.5 UScents/kWh	8.5 UScents/kWh
Duration of PPA	20 years from COD	20 years from COD	20 years from COD	20 years from COD
EPC Contract	V	V	V	In Process
Target COD date	Q4 2021	Q4 2021	Q4 2021	Q4 2021
Expected Revenue/YR	300MB	1,500MB	380MB	1,700MB



Remark : FIT is now in processing of amendment



Performance of 1st half of the year 2020

# **Offshore Wind Projects**



Remark ; FIT is now in processing of amendment

# **SUPER OPERATING PLAN**



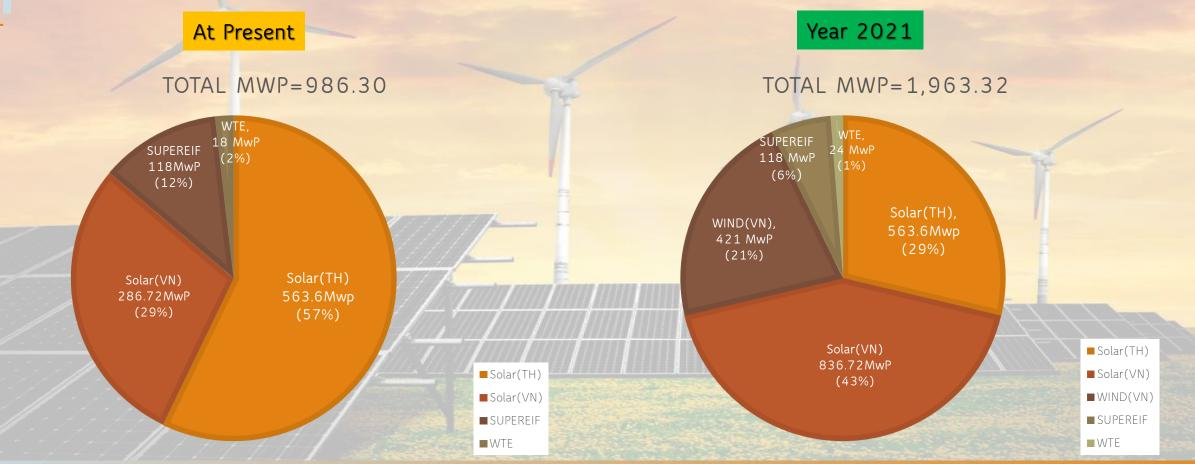
Performance of 1st half of the year 2020

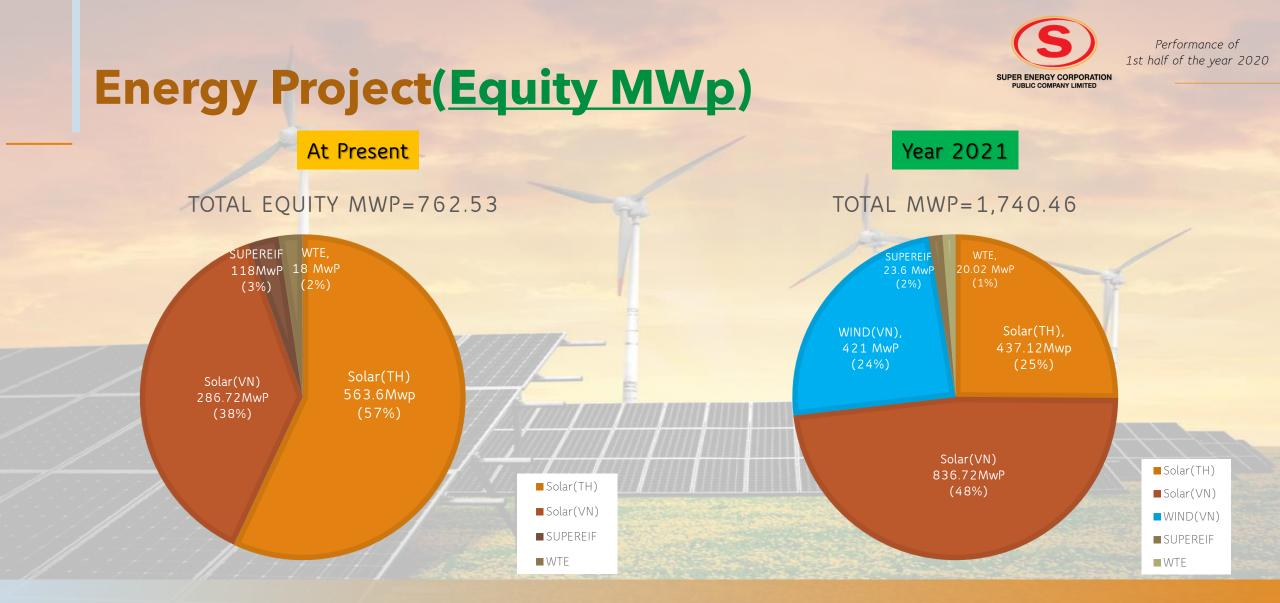
MW COD	2018	2019	2020	2021
SOLAR				
Solar-Thailand				
Adder	12.95	12.95	12.95	12.95
FIT	668.65	550.65	550.65	550.65
FIT(Associated)	87.00	87.00		
SUPEREIF(Associated)		118.00	118.00	118.00
SOLAR THAILAND	768.60	768.60	681.60	681.60
Solar-Vietnam				
Existing projects		186.72	286.72	286.72
Solar- Vietnam (under development)			550.00	550.00
SOLAR VIETNAM	_	186.72	836.72	836.72
TOTAL SOLAR	768.60	955.32	1,518.32	1,518.32
Economic MW	548.23	640.55	1,297.44	1,297.44
WTE				
GPE	9.00	9.00	9.00	9.00
SEE6			9.00	9.00
Nongkai				6.00
Nontaburee				
TOTAL WTE	9.00	9.00	18.00	24.00
Economic MW	9.00	9.00	18.00	22.02
WIND				
SocTrang				30.00
BacLieu				141.00
PhuYen				200.00
GaiLai				50.00
TOTAL WIND VIETNAM				421.00
Economic MW				421.00
TOTAL SUPER	777.60	964.32	1,536.32	1,963.32
TOTAL ECONOMIC MW	557.23	649.55	1,315.44	1,740.46



Performance of 1st half of the year 2020

# **Energy Project(MWp)**





# **SUPER REVENUE**



(Million Baht)

	2018	2019	2020	2021	2022
REVENUE **from normal business** SOLAR			1		
Solar-Thailand Exisitng projects	4,413 963	4,846 642	4,797	4,749	4,702
SUPEREIF SUPEREIF(OM) TOTAL SOLAR THAILAND			80	80	<u>80</u>
Solar-Vietnam	5,376	5,488 187	4,877	4,829	4,782
Existing projects(286.36MWp) Solar Vietnam(550MWp)			1,098	1,237 1,832	1,237 1,830
TOTAL SOLAR VIETNAM TOTAL SOLAR	- 5,376	187 <b>5,675</b>	1,098 <b>5,975</b>	3,069 <b>7,899</b>	3,067 <b>7,849</b>

# **SUPER REVENUE**



	2018	2019	2020	2021	2022
REVENUE **from normal business**					
WTE		-			
GPE	219	407	407	407	407
SEE6			263	420	420
NONGKAI				68	270
NONTABUEE					175
TOTAL WTE	219	407	670	895	1,272
WIND					
SocTrang				50	300
BacLieu				250	1,500
GaiLai				190	380
PhuYen				283	1,700
TOTAL WIND	-	-	-	773	3,880
TOTAL REVENUE	5,595	6,082	6,645	9,567	13,001
DIVIDEND from SUPEEIF			111	110	109
WATER BUSINESS		44	100	125	150
IT BUSINESS	134	88	88	88	88
TOTAL INCOME	5,729	6,214	6,944	9,890	13,349

(Million Baht)

# **SUPER RESTRUCTURING**





# **THANK YOU!**



SUPER ENERGY CORPORATION PUBLIC COMPANY LIMITED